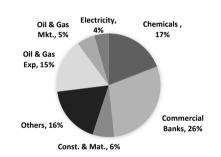
Fund Facts

Fund Facts	
Fund	Lakson Equity Fund
Fund Category	Equity - Open End
Launch Date	13-Nov-09
Trustee	CDC
Benchmark	KSE-30
Fund Size	PKR 3,285mln
AMC	Lakson Investments Ltd.
AMC Rating	AM2+ (PACRA)
Fund Manager	Mr. Saif ullah Kazmi
Peer Universe	All Eligible Open-End
	Equity Funds

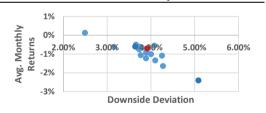
Asset Allocation					
	Dec-18	Jun-18			
Equities	90.0%	83.3%			
Cash	9.7%	16.6%			
Others	0.3%	0.1%			

Sector-wise Portfolio (Dec'18)

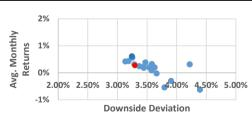


Risk

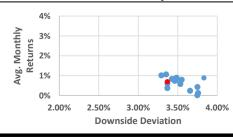
Return - Downside Deviation Analysis - 1 Year



Return - Downside Deviation Analysis - 3 Years



Return - Downside Deviation Analysis - 5 Years



Lakson Equity Fund

History	Dec-18	Jun-18	Dec-17	Jun-17
Fund Ranking 1Yr	4-Star	3-Star	3-Star	3-Star
Fund Ranking 3Yrs	4-Star	3-Star	3-Star	3-Star
Fund Ranking 5Yrs	3-Star	3-Star	3-Star	3-Star
Fund Size (PKR mln)	3,285	3,201	3,352	4,217
Category Size (PKR mln)	135,035	136,124	131,252	155,413
Fund NAV (PKR)	103.2	114.2	111.0	130.9
Fund Dividend (PKR)	-	-	-	13.3

Fund's Objective

The investment objective of the Lakson Equity Fund is to provide long term capital appreciation by investing mainly in equity and related listed securities. Investments will be made in companies of substance, financial strength and demonstrably superior management skills with some exposure given to smaller capitalized value stocks.

Asset Manager (Dec'18)

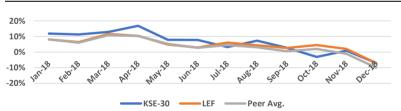
Year of Incorporation	2009
Conventional Funds	5
Shariah-Compliant Funds	1

CEO Mr. Babar Lakhani
CIO Mr. Mustafa Pasha, CFA
AUMs (Mutual Funds) PKR 19,564mln

Return Summary				
CY18	LEF	Peer Avg.	Fund SD	. Peer SD.
1Q	11.4%	10.7%	4.9%	4.4%
2Q	-7.9%	-7.4%	2.1%	2.0%
3Q	-0.2%	-2.1%	2.7%	2.1%
4Q	-9.5%	-10.6%	5.4%	4.6%
	-6.2%	-9.4%	15.2%	13.0%

Performance

Benchmark|LEF|Peer Avg. | 1Yr| Dec-18 (Cumulative Monthly Returns)



Benchmark|LEF|Peer Avg. | 3Yr| Dec-18 (Cumulative Monthly Returns)



Benchmark|LEF|Peer Avg. | 5Yr| Dec-18 (Cumulative Monthly Returns)

